


SK54A

Technical Data Data Sheet N1768, Rev. A



SK54A SCHOTTKY RECTIFIER



Features

- Small foot print, surface mountable
 - Very low forward voltage drop
- High frequency operation
- Guard ring for enhanced ruggedness and long term
 reliability
- Green products in compliance the ROHS directive
- This is a Pb Free device
- All SMC parts are traceable to the wafer lot
- Additional testing can be offered upon request

Circuit Diagram



Applications

- Switching power supply
- Converters
- Free-Wheeling diodes
- Reverse battery protection

Maximum Ratings:

Characteristics	Symbol	Condition	Max.	Units
Peak Repetitive Reverse Voltage Working Peak Reverse Voltage DC Blocking Voltage	V _{RRM} V _{RWM} V _R	-	40	V
Average Rectified Forward Current	I _{F (AV)}	50% duty cycle @T∟=105°C, rectangular wave form	5	А
Peak One Cycle Non-Repetitive Surge Current	I _{FSM}	8.3ms, Half Sine pulse, T_c = 25 °C	125	А

Electrical Characteristics:

Characteristics	Symbol	Condition	Тур.	Max.	Units
Forward Voltage Drop*	V _{F1}	@ 5A, Pulse, T _J = 25 °C	0.58	0.65	V
	V _{F2}	@ 5A, Pulse, T _J = 125 °C	0.50	0.63	V
Reverse Current*	I _{R1}	$@V_R = rated V_{R,} T_J = 25 \ ^{\circ}C$	0.01	1.0	mA
	I _{R2}	$@V_R = rated V_{R,} T_J = 125 \ ^{\circ}C$	8	30.0	mA
Junction Capacitance	Ст	@V _R = 5V, T _C = 25 °C, f _{SIG} = 1MHz	130	280	pF
Voltage Rate of Change	dv/dt	-	-	10,000	V/μs

* Pulse width < 300 µs, duty cycle < 2%

http://www.smc-diodes.com - sales@ smc-diodes.com •



SK54A

Technical Data Data Sheet N1768, Rev. A

RoHS 🗭

Thermal-Mechanical Specifications:

Characteristics	Symbol	Condition	Specification	Units
Junction Temperature	TJ	-	-55 to +150	°C
Storage Temperature	T _{stg}	-	-55 to +150	°C
Typical Thermal Resistance Junction to Lead	$R_{ heta JL}$	DC operation	20	°C/W
Typical Thermal Resistance Junction to Case	$R_{ heta JA}$	DC operation	77	°C/W
Approximate Weight	wt	-	0.06	g

Ratings and Characteristics Curves

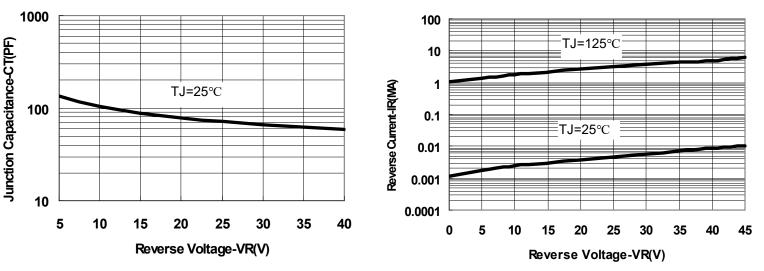
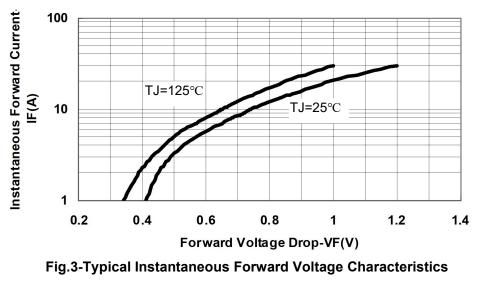


Fig.1-Typical Junction Capacitance





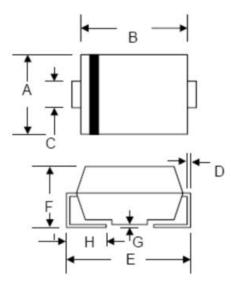
• China - Germany - Korea - Singapore - United States •

http://www.smc-diodes.com - sales@ smc-diodes.com •



Technical Data Data Sheet N1768, Rev. A

Mechanical Dimensions SMA



SYMBOL	Millimeters		Inches		
STIVIDOL	Min.	Max.	Min.	Max.	
А	2.40	2.84	0.094	0.112	
В	3.99	4.75	0.157	0.187	
С	1.05	1.70	0.041	0.067	
D	0.15	0.51	0.006	0.020	
E	4.80	5.66	0.189	0.223	
F	1.90	2.95	0.075	0.116	
G	0.05	0.203	0.002	0.008	
н	0.76	1.52	0.030	0.600	

Ordering Information

Device	Package	Shipping
SK54A	SMA (Pb-Free)	5000pcs / reel

For information on tape and reel specifications, including part orientation and tape sizes, please refer to our tape and reel packaging specification.

Marking Diagram

Where XXXXX is YYWWL

SK

5

4

А

L

YΥ

WW



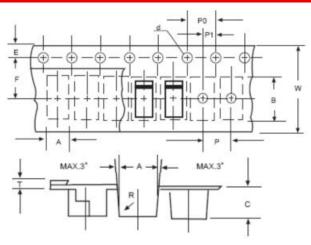
= Device Type

- = Forward Current (5A) = Reverse Voltage (40V)
- = Package type
- = Year
- = Week = Lot Number

Lot Humbor

Cautions: Molding resin Epoxy resin UL:94V-0

Carrier Tape Specification SMA



SYMBOL	Millimeters		
	Min.	Max.	
A	2.97	3.17	
В	5.70	5.90	
С	2.32	2.52	
d	1.40	1.60	
E	1.40	1.60	
F	5.60	5.70	
Р	3.90	4.10	
P0	3.90	4.10	
P1	1.90	2.10	
Т	0.25	0.35	
W	11.80	12.20	

- China Germany Korea Singapore United States •
- http://www.smc-diodes.com sales@ smc-diodes.com •





Technical Data Data Sheet N1768, Rev. A



SK54A

DISCLAIMER:

1- The information given herein, including the specifications and dimensions, is subject to change without prior notice to improve product characteristics. Before ordering, purchasers are advised to contact the SMC Diode Solutions sales department for the latest version of the datasheet(s).

2- In cases where extremely high reliability is required (such as use in nuclear power control, aerospace and aviation, traffic equipment, medical equipment, and safety equipment), safety should be ensured by using semiconductor devices that feature assured safety or by means of users' fail-safe precautions or other arrangement.

3- In no event shall SMC Diode Solutions be liable for any damages that may result from an accident or any other cause during operation of the user's units according to the datasheet(s). SMC Diode Solution assumes no responsibility for any intellectual property claims or any other problems that may result from applications of information, products or circuits described in the datasheets.
 4- In no event shall SMC Diode Solutions be liable for any failure in a semiconductor device or any secondary damage resulting from use

at a value exceeding the absolute maximum rating.

5- No license is granted by the datasheet(s) under any patents or other rights of any third party or SMC Diode Solutions.
6- The datasheet(s) may not be reproduced or duplicated, in any form, in whole or part, without the expressed written permission of SMC Diode Solutions.

7- The products (technologies) described in the datasheet(s) are not to be provided to any party whose purpose in their application will hinder maintenance of international peace and safety nor are they to be applied to that purpose by their direct purchasers or any third party. When exporting these products (technologies), the necessary procedures are to be taken in accordance with related laws and regulations..

• China - Germany - Korea - Singapore - United States •

http://www.smc-diodes.com - sales@ smc-diodes.com -